Entering the era of mega-genomics Michael Schatz

March 13, 2012 iPlant Tech Talk



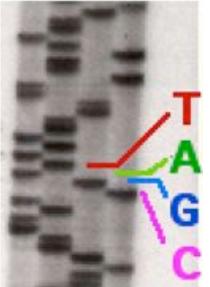


Outline

- I. Milestones in genomics
 - I. Sanger to nanopore
 - 2. 21st Century Mega-Genomics
- 2. Applications of mega-genomics
 - I. Single molecule sequencing & assembly
 - 2. Cloud-scale resequencing
 - 3. De novo mutations in autism

Advances in Sequencing: Zeroth, First, Second Generation

ATGC



1970s: 0th Gen

Radioactive Chain Termination

5000bp / week



1980s-1990s: 1st Gen

Automated Capillary Sequencing

384kbp / day



2000s: 2nd Gen

Pyrosequencing, SOLiD Sequencing-by-Synthesis

IGbp / day

Advances in Sequencing: Now Generation Sequencing



Illumina HiSeq 2000 Sequencing by Synthesis

>60Gbp / day



Ion Proton Postlight Sequencing

>100Gbp / day



Oxford Nanopore Nanopore sensing

Many GB / day

Sequencing Centers



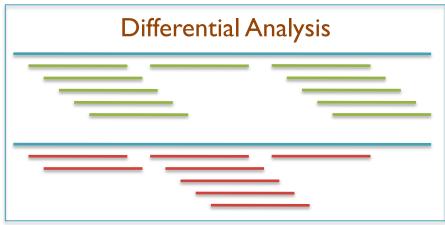
Next Generation Genomics: World Map of High-throughput Sequencers

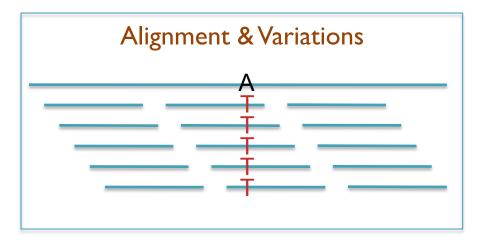
http://pathogenomics.bham.ac.uk/hts/

The rise of mega-genomics

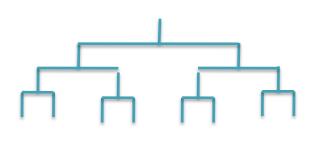








Phylogeny, Evolution, and Modeling



Mega-Genomics Challenges



The foundations of genomics will continue to be observation, experimentation, and interpretation

- Technology will continue to push the frontier
- Measurements will be made *digitally* over large populations, at extremely high resolution, and for diverse applications

Rise in Quantitative Demands

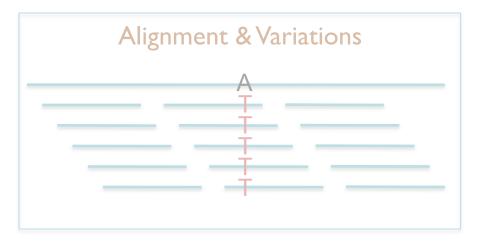
- 1. Experimental design: selection, collection & metadata
- 2. Observation: measurement, storage, transfer, computation
- 3. Integration: multiple samples, assays, analyses
- 4. Discovery: visualizing, interpreting, modeling

The rise of mega-genomics

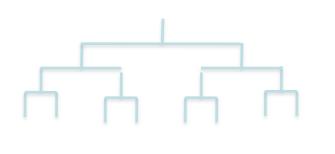








Phylogeny, Evolution, and Modeling



Assembling a Genome



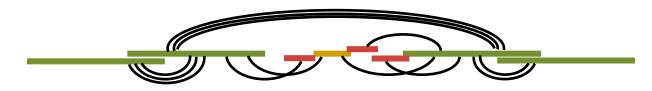
2. Construct assembly graph from overlapping reads

...AGCCTAGACCTACAGGATGCGCGACACGT GGATGCGCGACACGTCGCATATCCGGT...

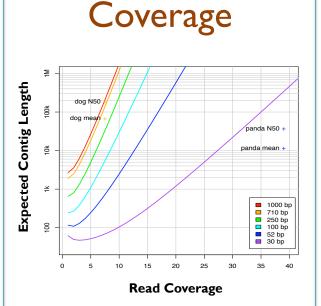
3. Simplify assembly graph



4. Detangle graph with long reads, mates, and other links




Ingredients for a good assembly

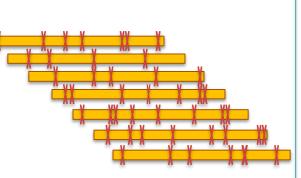


High coverage is required

- Oversample the genome to ensure every base is sequenced with long overlaps between reads
- Biased coverage will also fragment assembly



Quality



Reads & mates must be longer than the repeats

- Short reads will have *false overlaps* forming hairball assembly graphs
- With long enough reads, assemble entire chromosomes into contigs

Errors obscure overlaps

- Reads are assembled by finding kmers shared in pair of reads
- High error rate requires very short seeds, increasing complexity and forming assembly hairballs

Assembly of Large Genomes using Second Generation Sequencing Schatz MC, Delcher AL, Salzberg SL (2010) *Genome Research*. 20:1165-1173.

Hybrid Sequencing





Illumina Sequencing by Synthesis

High throughput (60Gbp/day) High accuracy (~99%) Short reads (~100bp)

Pacific Biosciences

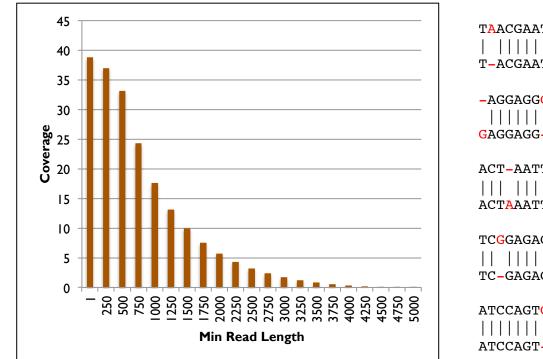
SMRT Sequencing

Lower throughput (600Mbp/day) Lower accuracy (~85%) Long reads (1-2kbp+)

SMRT Sequencing Data

Yeast (12 Mbp genome)

65 SMRT cells 734,151 reads after filtering Mean: 642.3 +/- 587.3 Median: 553 Max: 8,495



FAAGCAGTTGAAAACTATGTGT**-**GATTTAG-ATAAAGAACATG<mark>G</mark>AAG 'GATCCATT-AGAAGA-AAACGCAAAAGGC -TATAAA<mark>T</mark>CAGTTGATCCATT<mark>A</mark>AGAA-A<mark>G</mark>AAACGC-AAAGGC-GCTAGG CAACCTTGAATGTAATCGCACTTGAAGAACAAGATTTTATTCCGCGCCCCG C-ACCTTG-ATGT-AT--CACTTGAAGAACAAGATTTTATTCCGCGCCCG TAACGAATCAAGATTCTGAAAACACAT-ATAACAACCTCCAAAA-CACAA T-ACGAATC-AGATTCTGAAAACA-ATGAT----ACCTCCAAAAGCACAA –AGGAGGGGAAAGGGGGGAATATCT–ΑΤΑΑΑΑGATTACAAATTAGA–ΤGA GAGGAGG---AA-––GAATATCT<mark>G</mark>AT–AAAGATTACAAATT–GA<mark>G</mark>TGA ΑСΤ-ΑΑΤΤCΑCAATA-ΑΑΤΑΑCACTTTTA-ΑCAGAATTGAT -GGAA-GTT ACTAAATTCACAA-ATAATAACACTTTTTAGACAAAATTGATGGGAAGGTT TCGGAGAGATCCAAAACAATGGGC-ATCGCCTTTGA-GTTAC-AATCAAA -GAGAGATCC-AAACAAT-GGC<mark>G</mark>ATCG-CTTTGA<mark>C</mark>GTTAC<mark>A</mark>AATCAAA ATCCAGTGGAAAATATAATTTATGCAATCCAGGAACTTATTCACAATTAG ATCCAGT-GAAAATATA--TTATGC-ATCCA-GAACTTATTCACAATTAG

TTGTAAGCAGTTGAAAACTATGTGT<mark>G</mark>GATTTAG<mark>A</mark>ATAAAGAACATG<mark>A</mark>AAG

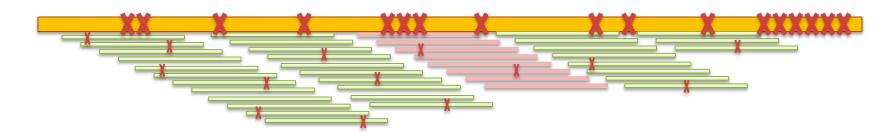
Sample of 100k reads aligned with BLASR requiring >100bp alignment Average overall accuracy: 83.7%, 11.5% insertions, 3.4% deletions, 1.4% mismatch

PacBio Error Correction http://wgs-assembler.sf.net

- I. Correction Pipeline
 - I. Map short reads (SR) to long reads (LR)
 - 2. Trim LRs at coverage gaps
 - 3. Compute consensus for each LR

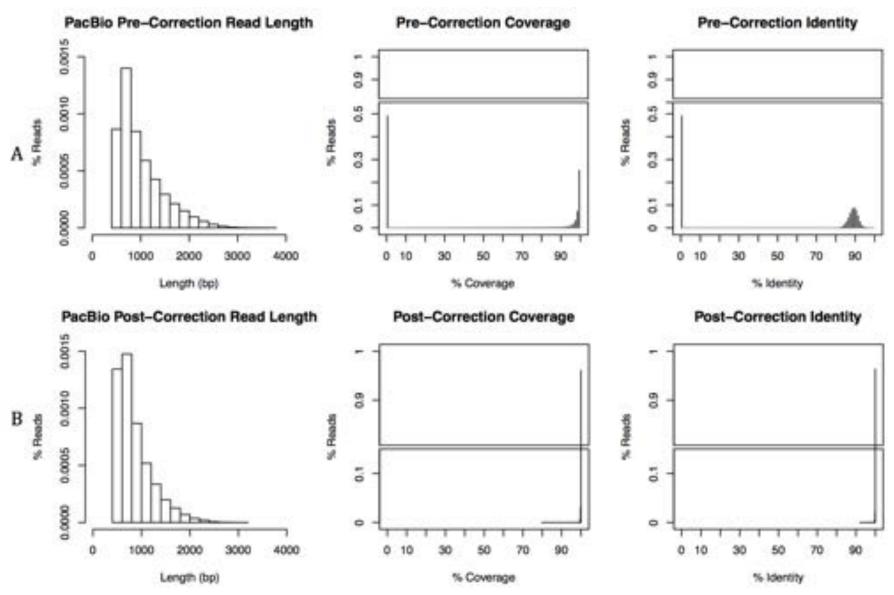


2. Error corrected reads can be easily assembled, aligned



Hybrid error correction and de novo assembly of single-molecule sequencing reads. Koren, S, Schatz, MC, Walenz, BP, Martin, J, Howard, J, Ganapathy, G, Wang, Z, Rasko, DA, McCombie, WR, Jarvis, ED, Phillippy, AM. (2012) *Under Review*

Error Correction Results

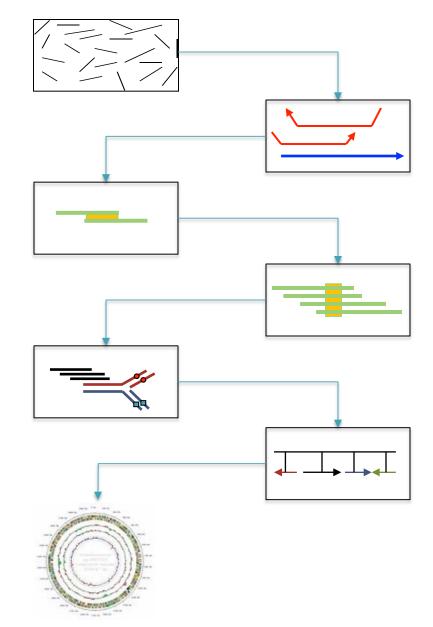


Correction results of 20x PacBio coverage of E. coli K12 corrected using 50x Illumina

Celera Assembler

http://wgs-assembler.sf.net

- I. Pre-overlap
 - Consistency checks
- 2. Trimming
 - Quality trimming & partial overlaps
- 3. Compute Overlaps
 - Find high quality overlaps
- 4. Error Correction
 - Evaluate difference in context of overlapping reads
- 5. Unitigging
 - Merge consistent reads
- 6. Scaffolding
 - Bundle mates, Order & Orient
- 7. Finalize Data
 - Build final consensus sequences



SMRT-Assembly Results

Reference bp

Assembly bp # Contigs

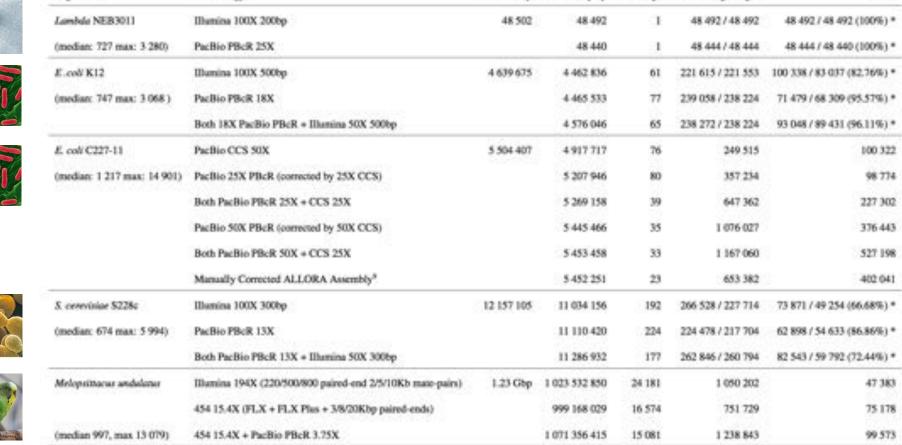
Max Contig Length

N50

Technology



Organism



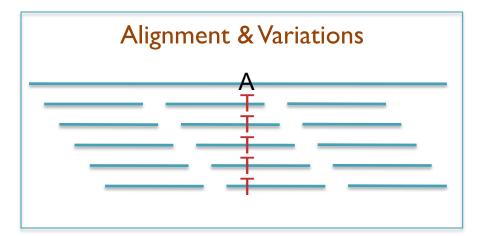
Hybrid assembly results using error corrected PacBio reads Meets or beats Illumina-only or 454-only assembly in every case *** Also useful for transcriptome, repeat, and other analysis ***

The rise of mega-genomics

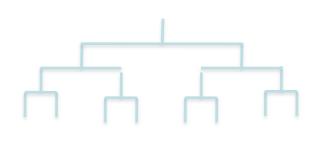


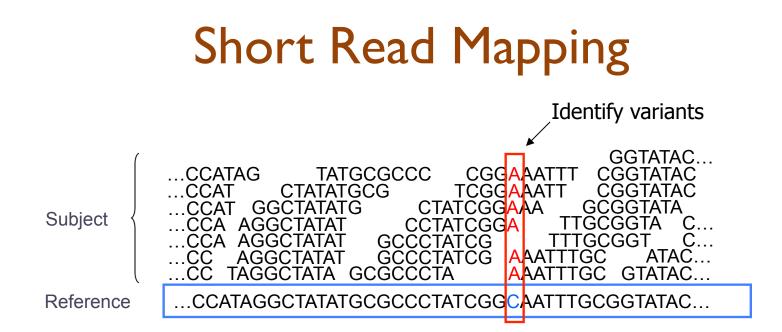






Phylogeny, Evolution, and Modeling





• Given a reference and many subject reads, report one or more "good" end-toend alignments per alignable read

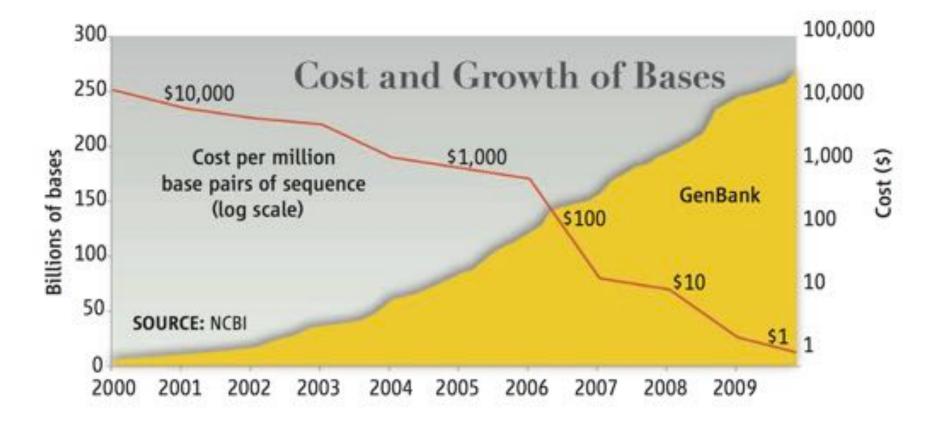
Methyl-Seq

Hi-C-Seq

- Find where the read most likely originated
- Fundamental computation for many assays
 - Genotyping
 RNA-Seq
 - Structural Variations Chip-Seq
- Desperate need for scalable solutions
 - Single human requires >1,000 CPU hours / genome

DNA Data Tsunami

Current world-wide sequencing capacity exceeds 14Pbp/year and is growing at 5x per year!



"Will Computers Crash Genomics?" Elizabeth Pennisi (2011) Science. 331(6018): 666-668.

Hadoop MapReduce

http://hadoop.apache.org

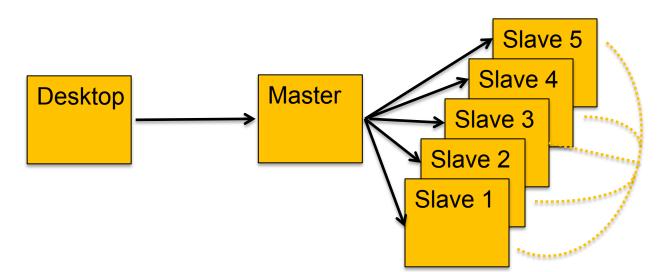
- MapReduce is Google's framework for large data computations
 - Data and computations are spread over thousands of computers
 - Indexing the Internet, PageRank, Machine Learning, etc... (Dean and Ghemawat, 2004)
 - 946PB processed in May 2010 (Jeff Dean at Stanford, 11.10.2010)
 - Hadoop is the leading open source implementation
 - Developed and used by Yahoo, Facebook, Twitter, Amazon, etc
 - GATK is an alternative implementation specifically for NGS
 - Benefits
 - Scalable, Efficient, Reliable
 - Easy to Program
 - Runs on commodity computers



- Challenges
 - Redesigning / Retooling applications
 - Not Condor, Not MPI
 - Everything in MapReduce




System Architecture



- Hadoop Distributed File System (HDFS)
 - Data files partitioned into large chunks (64MB), replicated on multiple nodes
 - Computation moves to the data, rack-aware scheduling
- Hadoop MapReduce system won the 2009 GreySort Challenge
 - Sorted 100 TB in 173 min (578 GB/min) using 3452 nodes and 4x3452 disks

Hadoop for NGS Analysis



CloudBurst

Highly Sensitive Short Read Mapping with MapReduce

> 100x speedup mapping on 96 cores @ Amazon

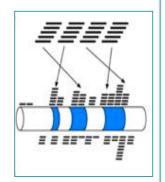
http://cloudburst-bio.sf.net

(Schatz, 2009)

Myrna

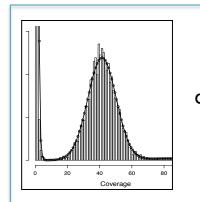
Cloud-scale differential gene expression for RNA-seq

Expression of 1.1 billion RNA-Seq reads in ~2 hours for ~\$66



(Langmead, Hansen, Leek, 2010)

http://bowtie-bio.sf.net/myrna/



Quake

Quality-aware error correction of short reads

Correct 97.9% of errors with 99.9% accuracy

http://www.cbcb.umd.edu/software/quake/

(Kelley, Schatz, Salzberg, 2010)

Genome Indexing

Rapid Parallel Construction of Genome Index

Construct the BWT of the human genome in 9 minutes

\$GATTAC<u>A</u> A\$GATTA<u>C</u> ACA\$GAT<u>T</u> ATTACA\$<u>G</u> CA\$GATT<u>A</u> GATTACA<u>£</u> TACA\$GA<u>T</u> TTACA\$G<u>A</u>

(Menon, Bhat, Schatz, 2011)

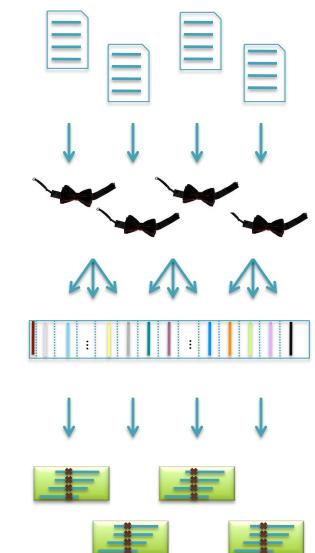
http://code.google.com/p/ genome-indexing/





http://bowtie-bio.sourceforge.net/crossbow

- Align billions of reads and find SNPs
 - Reuse software components: Hadoop Streaming
- Map: Bowtie (Langmead et al., 2009)
 - Find best alignment for each read
 - Emit (chromosome region, alignment)
- Shuffle: Hadoop
 - Group and sort alignments by region
- Reduce: SOAPsnp (Li et al., 2009)
 - Scan alignments for divergent columns
 - Accounts for sequencing error, known SNPs



Performance in Amazon EC2

http://bowtie-bio.sourceforge.net/crossbow

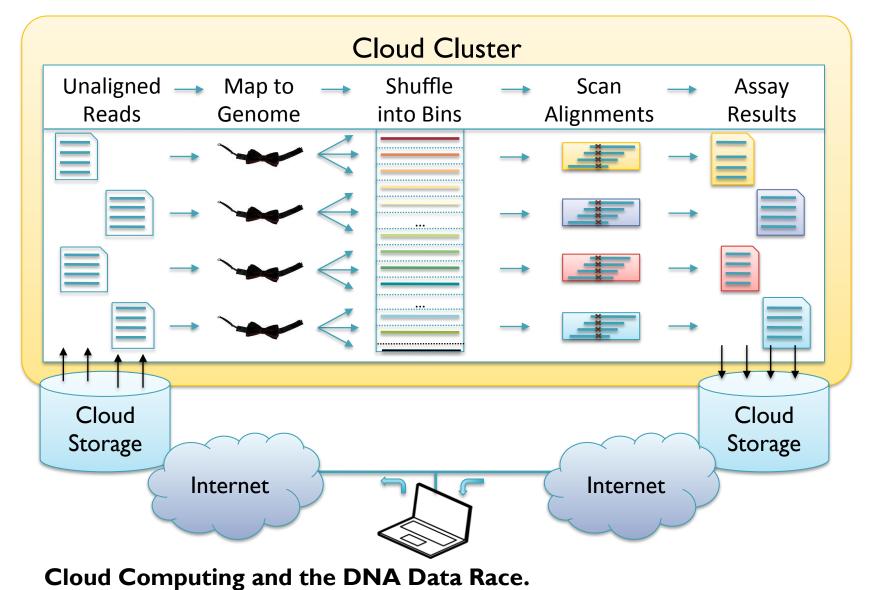
	Asian Individual Genome						
Data Loading	3.3 B reads	106.5 GB	\$10.65				
Data Transfer	lh:15m	40 cores	\$3.40				
Setup	0h : I 5m	320 cores	\$13.94				
Alignment	Ih : 30m	320 cores	\$41.82				
Variant Calling	I h : 00m	320 cores	\$27.88				
End-to-end	4h : 00m		\$97.69				

Discovered 3.7M SNPs in one human genome for ~\$100 in an afternoon. Accuracy validated at >99%

Searching for SNPs with Cloud Computing.

Langmead B, Schatz MC, Lin J, Pop M, Salzberg SL (2009) Genome Biology. 10:R134

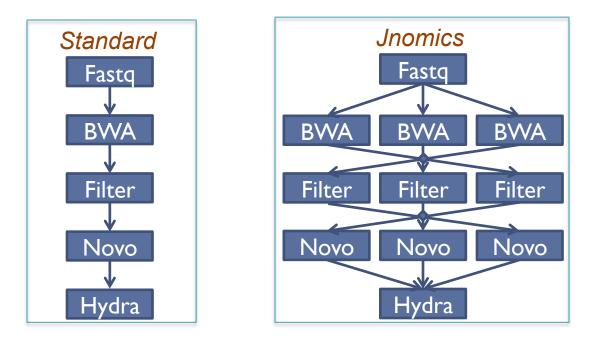
Map-Shuffle-Scan for Genomics



Schatz, MC, Langmead B, Salzberg SL (2010) Nature Biotechnology. 28:691-693

Jnomics: Cloud-scale genomics

Matt Titmus, James Gurtowski, Michael Schatz




- Rapid parallel execution of NGS analysis pipelines
 - FASTX, BWA, Bowtie, Novoalign, SAMTools, Hydra
 - Sorting, merging, filtering, selection, of BAM, SAM, BED, fastq
 - Population analysis: Clustering, GWAS, Trait Inference

Answering the demands of digital genomics Titmus $M \land Schatz M \subset (2012)$ Under Poview

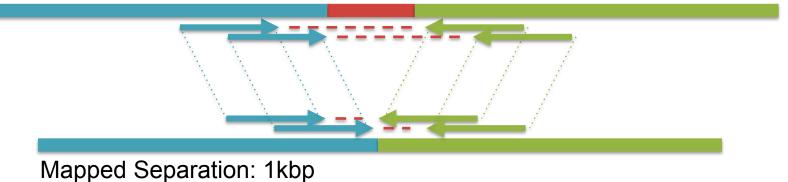
Titmus, M.A., Schatz, M.C. (2012) Under Review





Jnomics Structural Variations

Sample Separation: 2kbp

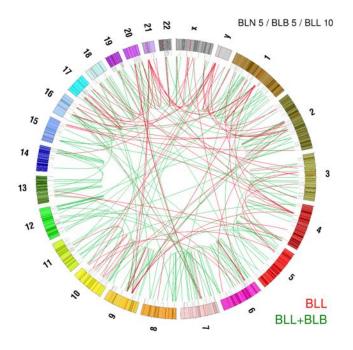


Discordant Pair Analysis

 Identify clusters of pairs too close or too far away indicating a SV


Circos plot of high confidence SVs specific to esophageal cancer sample

- Red: SVs specific to tumor
- Green: SVs in both diseased and tumor samples

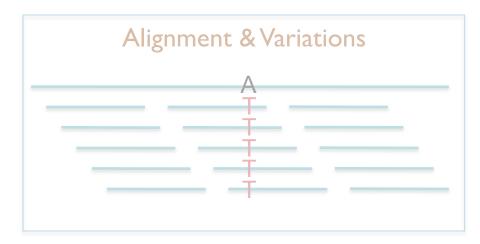


The rise of mega-genomics

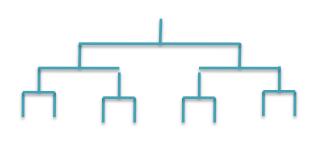






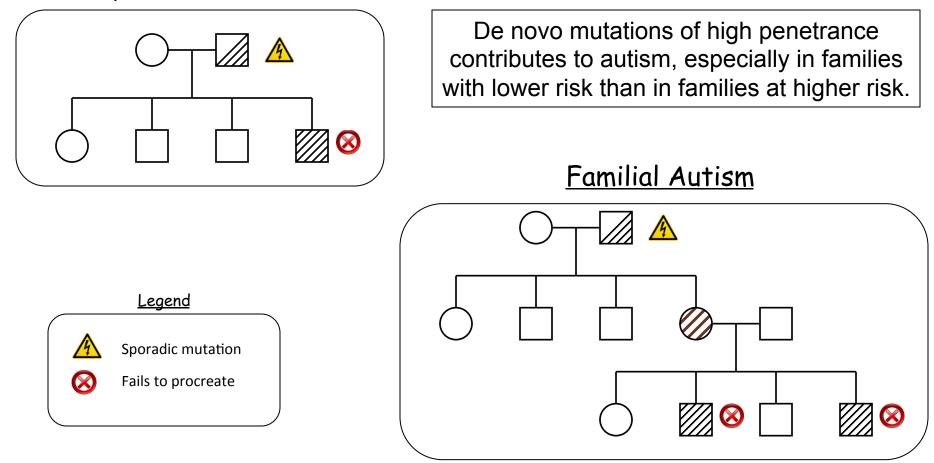


Phylogeny, Evolution, and Modeling




Unified Model of Autism

Sporadic Autism



A unified genetic theory for sporadic and inherited autism Zhao et al. (2007) PNAS. 104(31)12831-12836.

Autism and de novo CNVs



Analysis of Simons Simplex Collection

- CGH arrays of 510 family quads
- 94 total de novo CNVs discovered

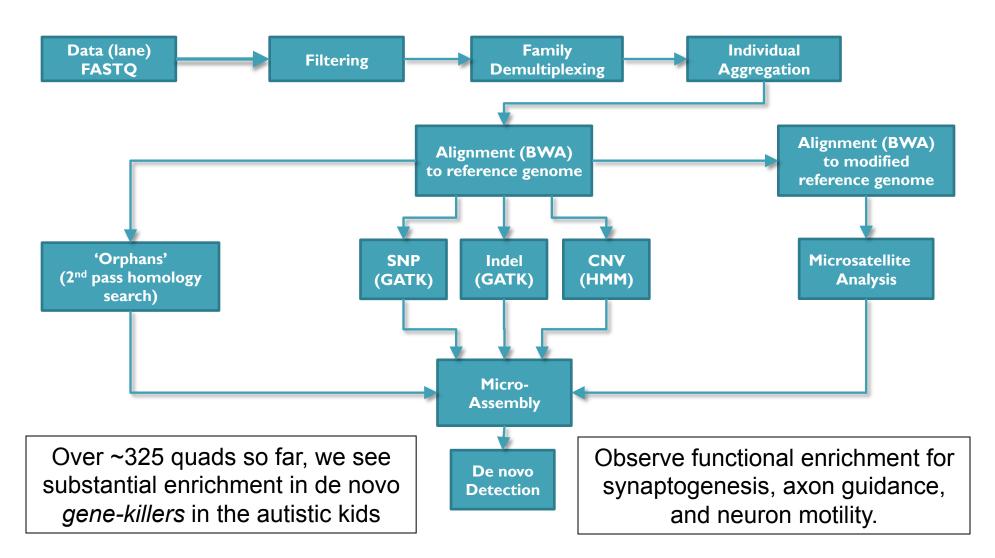
De novo CNVs are more common in autistic children

- 4:1 ratio in autistic kids relative to their non-autistic siblings
- Some recurrence at genes related to other psychiatric conditions

	Counts of De Novo Events			Children with De Novo Events			Frequency in Children		
	Combined	Del	Dup	Combined	Del	Dup	Combined	Del	Dup
aut	75	46	29	68	44	27	7.9%	5.1%	3.1%
sib	19	9	10	17	8	9	2.0%	0.9%	1.0%

Rare de novo and transmitted copy-number variation in autism spectrum disorders. Levy et al. (2011) Neuron. 70:886-897.

Exome Sequencing Pipeline



Assessing the role of de novo gene-killers in the incidence of autism less few at $a^{1/(2012)}$ in presention

lossifov et al. (2012) In preparation

Scalpel: Haplotype Microassembly

G. Narzisi, D. Levy, I. Iossifov, J. Kendall, M. Wigler, M. Schatz

- Use assembly techniques to identify complex variations from short reads
 - Improved power to find indels
 - Trace candidate haplotypes sequences as paths through assembly graphs





Ref: ...TCAGAACAGCTGGATGAGATCTTAGCCAACTACCAGGAGATTGTCTTTGCCCGGA...

Father:	••• TCAGAACAGCTGGATGAGATCTTAGCCAACTACCAGGAGATTGTCTTTGCCCGGA••••
---------	---

Mother: ...TCAGAACAGCTGGATGAGATCTTAGCCAACTACCAGGAGATTGTCTTTGCCCGGA...

- Sib: ...TCAGAACAGCTGGATGAGATCTTAGCCAACTACCAGGAGATTGTCTTTGCCCGGA...
- Aut(1): ...TCAGAACAGCTGGATGAGATCTTAGCCAACTACCAGGAGATTGTCTTTGCCCCGGA...
- Aut(2): ...TCAGAACAGCTGGATGAGATCTTA<u>C</u>C----CC<u>G</u>GGAGATTGTCTTTGCCCCGGA...

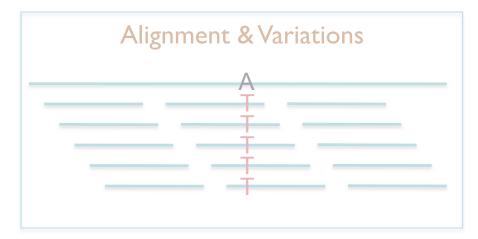
6bp heterozygous indel at chr13:25280526 ATP12A

The rise of mega-genomics

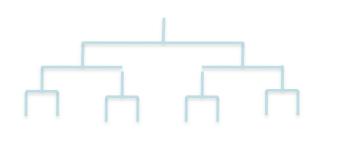








Phylogeny, Evolution, and Modeling



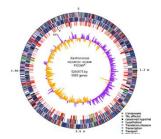
Summary

I'm focused on the intersection of the most significant biology, biotechnology, and compute technology

We are entering the era of mega-genomics

- Explosion in digital traits and measurements
- Parallel systems essential for analyzing large data sets
- Algorithms and machine learning to squeeze insight out of diverse data types
- Collaborations with biologists and visual informatics systems to help execute experiments & interpret results







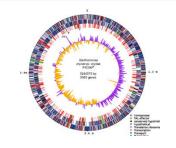
Acknowledgements



Giuseppe Narzisi Mitch Bekritsky

Ivan Iossifov Wigler Lab

SFARI SIMONS FOUNDATION AUTISM RESEARCH INITIATIVE



Hayan Lee Matt Titmus James Gurtowski

Ware Lab McCombie Lab

Adam Phillippy (NBACC) Sergey Koren (NBACC)



DOE Systems Biology Knowledgebase



National Human Genome Research Institute

Paul Baranay (CSHL/ND)

Scott Emrich (ND)

Mihai Pop (UMD)

Steven Salzberg (JHU)

Thank You!

http://schatzlab.cshl.edu/apply @mike_schatz

